



Amplified, Signal Conditioned
Hermetically Sealed
Detachable Cable
-55°C to +125°C Operating Range

The Model 4801A is a true

hermetically sealed accelerometer in a rugged stainless steel package. The offers an amplified signal conditioned output in ranges from ±2 to ±200g. The model 4801A incorporates enhanced temperature compensation and a gas damped MEMS sensing element for optimum frequency response. Mechanical over-range stops offers shock protection up to 5,000g designed for both static and dynamic measurements in critical applications.

FEATURES

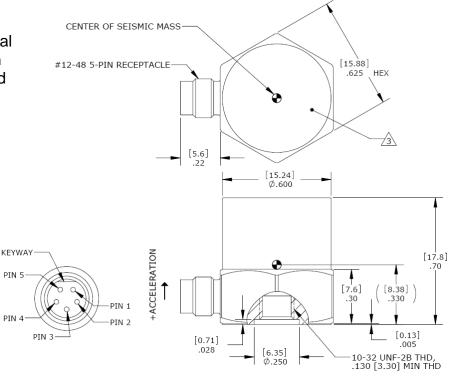
- ±2g to ±200g Dynamic Range
- Amplified Output
- 8-36Vdc Excitation Voltage
- Gas Damped MEMS Element
- Detachable Cable
- DC to 1500Hz Response
- Stud Mounting

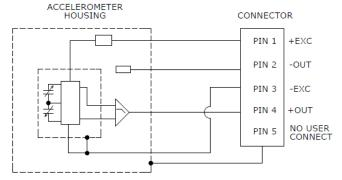
APPLICATIONS

- Vehicle Testing
- Structural Testing
- Test & Instrumentation
- Transportation Measurements
- Environmental Testing



dimensions





Model 4801A Accelerometer



@100Vdc

performance specifications

All values are typical at +24°C, 80Hz and 12Vdc excitation unless otherwise stated. Measurement Specialties reserves the right to update and change these specifications without notice. Standard product parameters are described in PSC-1004 for Plug & Play DC Accelerometers.

Parameters								
DYNAMIC								Notes
Range (g)	±2	±5	±10	±20	±50	±100	±200	
Sensitivity (mV/g)	1000	400	200	100	40	20	10	
Frequency Response (Hz)	0-250	0-700	0-1000	0-1000	0-1000	0-1000	0-1000	±5%
Natural Frequency (Hz)	700	800	1000	1500	4000	6000	8000	
Non-Linearity (%FSO)	±1.0	±1.0	±1.0	±1.0	±1.0	±1.0	±1.0	
Transverse Sensitivity (%)	<3	<3	<3	<3	<3	<3	<3	<1 Typical
Damping Ratio	0.7	0.7	0.7	0.7	0.7	0.7	0.6	
Shock Limit (g)	5000	5000	5000	5000	5000	5000	5000	
Residual Noise (µV RMS)	600	750	800	800	800	400	400	Passband
Spectral Noise (µg/√Hz)	35	38	75	132	316	516	1033	Passband
ELECTRICAL								
Zero Acceleration Output (mV)	±50							Differential
Excitation Voltage (Vdc)	8 to 36							
Excitation Current (mA)	<5							
Bias Voltage (Vdc)	2.5							
Full Scale Output Voltage (V)	±2							
a								

Turn On Time (msec) <100
Ground Isolation Isolated from Mounting Surface

<100

>100

ENVIRONMENTAL

Output Resistance (Ω)

Insulation Resistance (MΩ)

Thermal Zero Shift (%FSO/°C) ±0.004 Typical
Thermal Sensitivity Shift (%/°C) ±0.010 Typical

Operating Temperature (%C) 55 to 125

Operating Temperature (°C) -55 to 125 Storage Temperature (°C) -55 to 125

Humidity Hermetically Sealed, IP67 ¹

PHYSICAL

Case Material Stainless Steel

Weight (grams) 22

Mounting #10-32 to #10-32 Mounting Stud (included)

Mounting Torque 18 lb-in (2.0 N-m)

Calibration supplied: CS-FREQ-0100 NIST Traceable Amplitude Calibration from 20Hz to ±5% Frequency Response Limit¹

Supplied accessories: AC-D02298 10-32 to 10-32 mounting stud

Optional accessories: 340A-XXX Cable Assembly, #28 AWG, -54 to +121°C (XXX designates length in inches, 5ft standard)

343-XXX Cable Assembly, #28 AWG, -40 to +85°C (XXX designates length in inches, 5ft standard)

121 3-Channel Precision Low Noise DC Amplifier

AC-D02741 Adhesive Mounting Adaptor AC-D04716 Triaxial Mounting Block

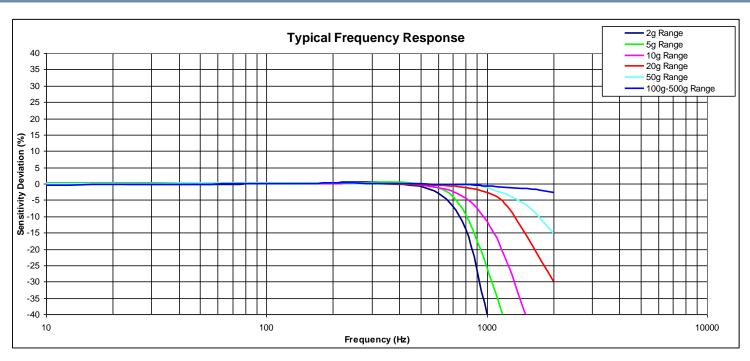
The information in this sheet has been carefully reviewed and is believed to be accurate; however, no responsibility is assumed for inaccuracies. Furthermore, this information does not convey to the purchaser of such devices any license under the patent rights to the manufacturer. Measurement Specialties, Inc. reserves the right to make changes without further notice to any product herein. Measurement Specialties, Inc. makes no warranty, representation or guarantee regarding the suitability of its product for any particular purpose, nor does Measurement Specialties, Inc. assume any liability aising out of the application or use of any product or circuit and specifically disclaims any and all liability, including without limitation consequential or incidental damages. Typical parameters can and do vary in different applications. All operating parameters must be validated for each customer application by customer's technical experts. Measurement Specialties, Inc. does not convey any license under its patent rights nor the rights of others.

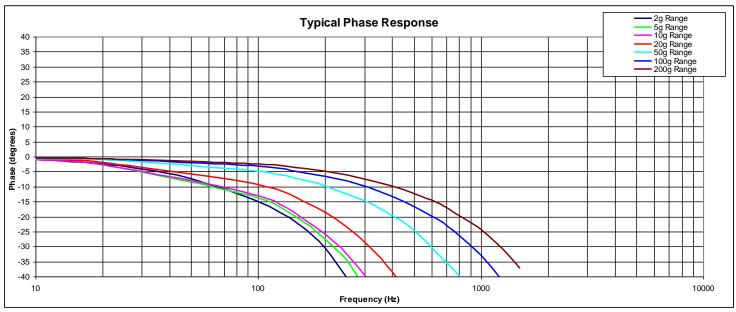
¹ Mating cable needs to also have minimum IP67 rating and be properly sealed to accel connector in accordance with IEC 60529.

Model 4801A Accelerometer



performance specifications





ordering info

PART NUMBERING Model Number+Range

4801A-GGGG-C

l_____Range (0010 is 10g)

Example: 4801A-0010-C

Model 4801A, 10g

北京赛斯维测控技术有限公司 北京市朝阳区望京西路48号

金隅国际D座302

电话: +86 010 8477 5646 传真: +86 010 5894 9029 邮箱: <u>sales@sensorway.cn</u> http://www.sensorway.cn