PT8510 Heavy Industrial • 0...5, 0...10 Vdc

Absolute Linear Position to 60 inches (1524 mm) Aluminum or Stainless Steel Enclosure Options VLS Option To Prevent Free-Release Damage IP68 • NEMA 6 Protection

GENERAL

Full Stroke Range Options		0-2 to 0-60 inches
Output Signal Options	05,	010, -5+5, -10+10 VDC
Accuracy		see ordering information
Repeatability		\pm 0.05% full stroke
Resolution		essentially infinite
Measuring Cable Options	nylon-coated stain	less steel or thermoplastic
Enclosure Material	powder-painted a	luminum or stainless steel
Sensor	plastic-hybri	d precision potentiometer
Potentiometer Cycle Life		see ordering information
Maximum Retraction Accel	eration	see ordering information
Weight, Aluminum (Stainle	3 lbs. (6 lbs.) max.	

ELECTRICAL

Input Voltage	see ordering information
Input Current	10 mA maximum
Output Impedence	1000 ohms
Maximum Load	5000 ohms
Zero and Span Adjustment	see ordering information

EMC COMPLIENCE PER DIRECTIVE 89/336/EEC

Emission/Immunity

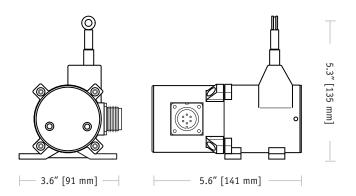
EN50081-2 / EN50082-2

(6

ENVIRONMENTAL

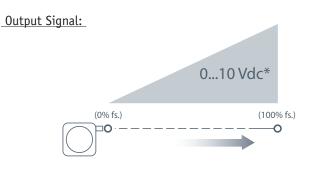
Enclosure	NEMA 4/4X/6, IP 67/68
Operating Temperature	-40° to 200°F (-40° to 90°C)
Vibration	up to 10 G's to 2000 Hz maximum





The PT8510 can operate from an unregulated 14.5 to 40 VDC power supply while providing an output signal that is proportional to the linear movement of it's measuring cable. The PT8510 has a maximum measurement range up to 60" and has 4 output signal options to choose from: 0...10, 0...5, -10...+10 and -5...+5 Vdc.

As a member of Celesco's innovative family of NEMA-4 rated cable-extension transducers, the PT8510 offers numerous benefits. It installs in minutes, fits into areas unsuited for rod-type measurement devices, and works without perfectly parallel alignment.



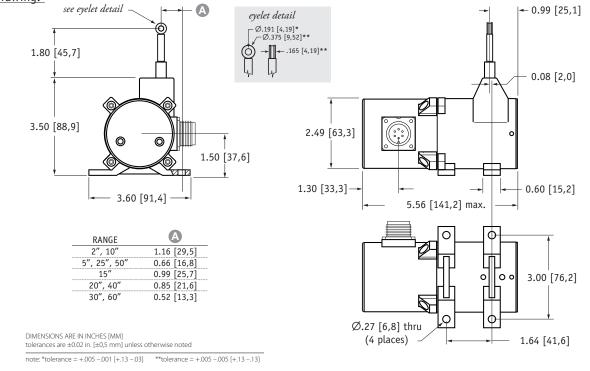
*Additional Output Options: 0...5, -5...+5, -10...+10 Vdc

20630 Plummer Street • Chatsworth, CA 91311 tel: 800.423.5483 • +1.818.701.2750 • fax: +1.818.701.2799



www.sensorway.cn • sales@sensorway.cn

Outline Drawing:



Ordering Information:



Sample Model Number:

PT8510	- 0030 -	111 -	1110
--------	----------	-------	------

B	range: enclosure/cable tension:	30 inches aluminum/standard (9 oz.)
ē	measuring cable: output signal:	.034 nylon-coated stainless 010 vdc
ē	electrical connection: cable guide option:	6-pin plastic connector standard nylon cable guide

Full Stroke Range: © order code:	0002	0005	0010	0015	0020	0025	0030	0040	0050	0060
full stroke range, min:	2 in.	5 in.	10 in.	15 in.	20 in.	25 in.	30 in.	40 in.	50 in.	60 in.
accuracy (% of f.s.):	0.28%	0.28%	0.18%	0.18%	0.18%	0.18%	0.18%	0.15%	0.15%	0.15%
potentiometer cycle life*:	2.5 x 10 ⁶	2.5 x 10 ⁶	5 x 10 ⁵	2.5 x 10 ⁵	2.5 x 10 ⁵	2.5 x 10 ⁵				

*-1 cycle is defined as the travel of the measuring cable from full retraction to full extension and back to full retraction

Enclosure Material and Measuring Cable Tension:

A order code:	1	5	5	2	3	6	6	4	8	7		9
enclosure:		alum	inum			303 sta	ainless			316 sta	inless	
cable tension:	stand	lard med	ium	high	standard	med	ium	high	standard	med	ium	high
max. acceleration:	15	g 25	g	40 g	6 g	12	g	18 g	6 g	12	g	18 g
		Range:	2 in.	5 in.	10 in.	15 in.	20 in.	25 in.	30 in.	40 in.	50 in.	60 in.
	(Standard:	39 oz.	16 oz.	39 oz.	26 oz.	20 oz.	16 oz.	13 oz.	20 oz.	16 oz.	13 oz.
cable tension option	Z	Medium:	65 oz.	26 oz.	65 oz.	43 oz.	33 oz.	26 oz.	22 oz.	33 oz.	26 oz.	22 oz.
specifications	l	High:	116 oz.	47 oz.	116 oz.	77 oz.	60 oz.	47 oz.	40 oz.	60 oz.	47 oz.	40 oz.

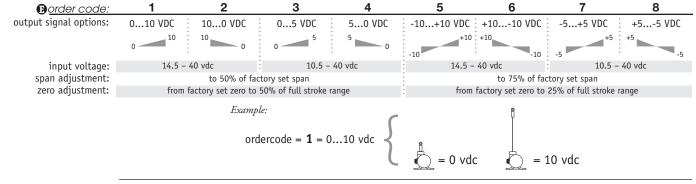
tension tolerance: \pm 50%

Ordering Information (cont.):

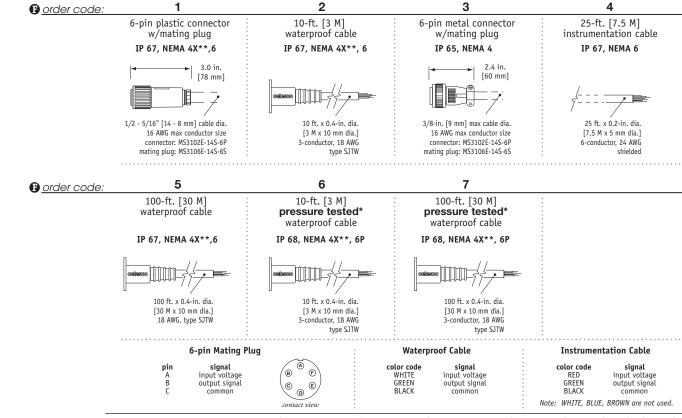
Measuring Cable:

B order code:	1	2	3	4
	Ø.034-inch nylon-coated stainless steel	Ø.047-inch non-coated stainless steel	Ø.062-inch thermoplastic	Ø.031-inch non-coated stainless steel
	available in all ranges	5, 15, 20, 25, 30-inch ranges only	all ranges up to 30 inches only	40, 50, 60-inch ranges only

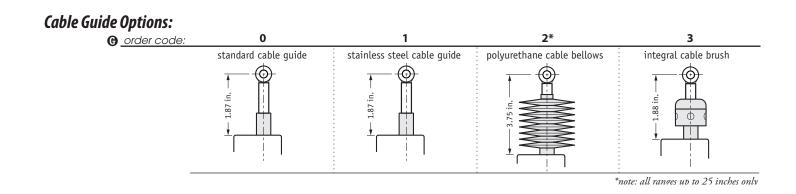
Output Signals:



Electrical Connection:

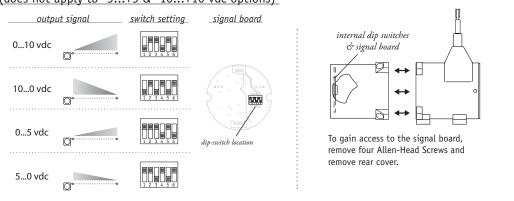


*-Test pressure: 100 feet [30 meters] H₂O (40 PSID); Test Medium: Air; Duration: 2 hours. **-Applies to stainless steel enclosure only.



Output Signal Selection (does not apply to -5...+5 & -10...+10 vdc options)

The output signal direction can be reversed at any time by simply changing the dip-switch settings found on the internal signal board. After the settings have been changed, adjustment of the Zero and Span trimpots will be required to precisely match signal values to the beginning and end points of the stroke.



VLS Option - Free Release Protection

The patented Celesco Velocity Limiting System (VLS) is an option for PT8000 Series cable extension transducers that limits cable retraction to a safe 40 to 55 inches per second.

The VLS option prevents the measuring cable from ever reaching a damaging velocity during an accidental free release. This option is ideal for mobile applications that require frequent cable disconnection and reconnection. It prevents expensive unscheduled downtime due to accidental cable mishandling or attachment failure.

VLS is NOT available for medium and high cable tension options or 2, 5 and 15-inch stroke ranges.

北京赛斯维测控技术有限公司 北京市朝阳区望京西路48号 金隅国际C座1002 电话: +86 010 8477 5646 传真: +86 010 5894 9029 邮箱: <u>sales@sensorway.cn</u> http://www.sensorway.cn

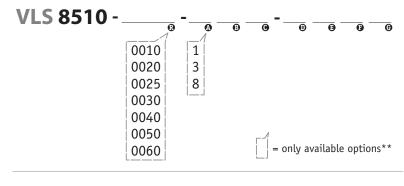
version: 7.0 last updated: November 5, 2012

celesco

www.sensorway.cn • sales@sensorway.cn

4 | PT8510

How To Configure Model Number for VLS Option:



creating VLS model number (example):

1. select PT8420 model	PT8510-0060-111-1110
2. remove "PT" from the model numbe	r 🕅 8510-0060-111-1110
3. add "VLS"	VLS + 8510-0060-111-1110
4. completed model number !	VLS8510-0060-111-1110

**Note: please contact factory for a solution to options not supported.

tel: 800.423.5483 • +1.818.701.2750 • fax: +1.818.701.2799

now part of Measurement Specialties, Inc.